City of Urbana Building Safety Division



2005 Annual Report

2005 was a very busy year for the Building Safety Division. The following reports show a significant increase in revenue collected over the previous year.

Total building safety revenue from all sources was **\$663.103**, which is a 20% increase over 2004. This is a **126%** increase over the **\$293,533** collected five years ago in 2001. The \$1,215,855 collected in the last 2 years is **\$139,224** more than the **\$1,076,631** collected the three years prior to 2004.

The total number of permits issued was 2,362. This is an increase of 47% over five years ago in 2001. Permits were down just 140 permits from 2004 and mostly reflect the decrease in single family residences from 155 in 2004 to 102 in 2005.

Total inspections performed were 4,983, which is just 117 less than 2004's record 5,100 inspections, and is 67% more than five years ago in 2001.

Housing inspection activity for 2005 is included in this report. The systematic inspection program of rental properties in ongoing after a 2004 restart. Area 19 was initiated in order to work on this problem area. A total of 580 units were inspected under the systematic program with 554 units cleared. This was accomplished while also doing regular complaints across the city and other important programs, i.e. certified housing, mobile home parks, fire department follow-ups and grants management program inspections.

Building Safety Division support staff has worked hard to keep up with the increased activity that is reflected in the increased amount of permitting and inspections necessary to keep the Division working. This increased workload by the inspectors also increased the amount of visitors and telephone calls for help and scheduling from support staff.

In 2005, the Building Safety Division oversaw the completion of inspections for such big projects as Holiday Inn Express, Stratford residences, Lincoln Square Village, Walgreens, and the January opening of Aldi's and Wal-Mart. The division looks forward to 2006, anticipating another busy year that will include a great number of inspections to finish the Carle Expansion project, the county nursing home, Capstone Quarters Condo's, O'Brien's move to the interstate, Lincoln Square Village, Carle Spine Center and Tatman's 5-Points Mall.

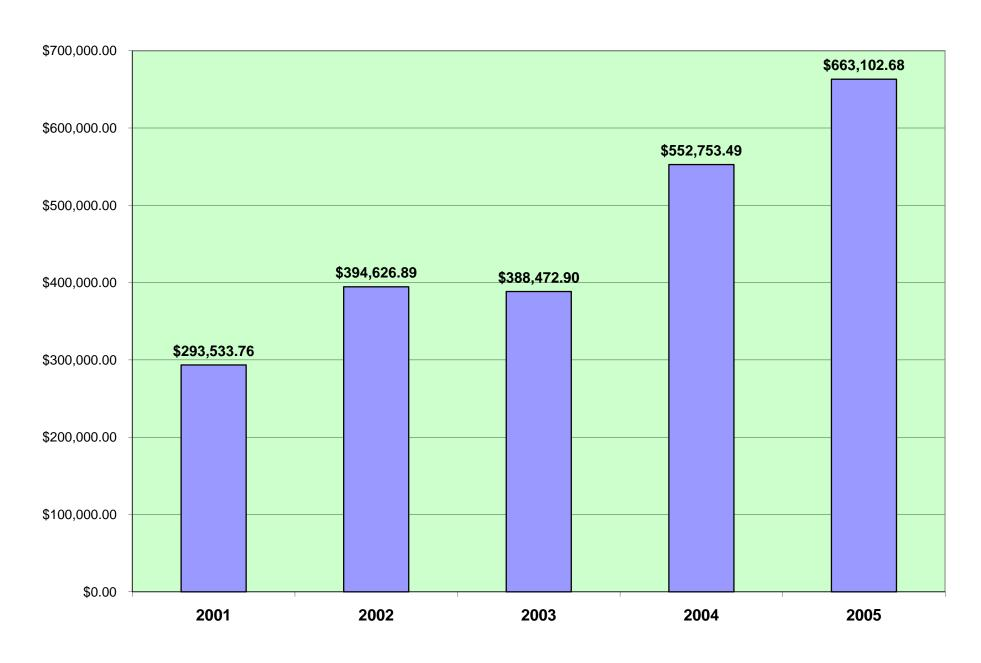
Also, numerous other projects will be starting, including the K-Mart/Creek Apartments.. Menard's developments, Gregory Place Phase 2, Wal-Mart strip center, Stillwater Landing Condo's, Prairie Winds Senior Living, continuing single-family homes in South Ridge, Savannah Green and Somerset II.

Staff is reviewing and preparing the ICC for adoption this year.

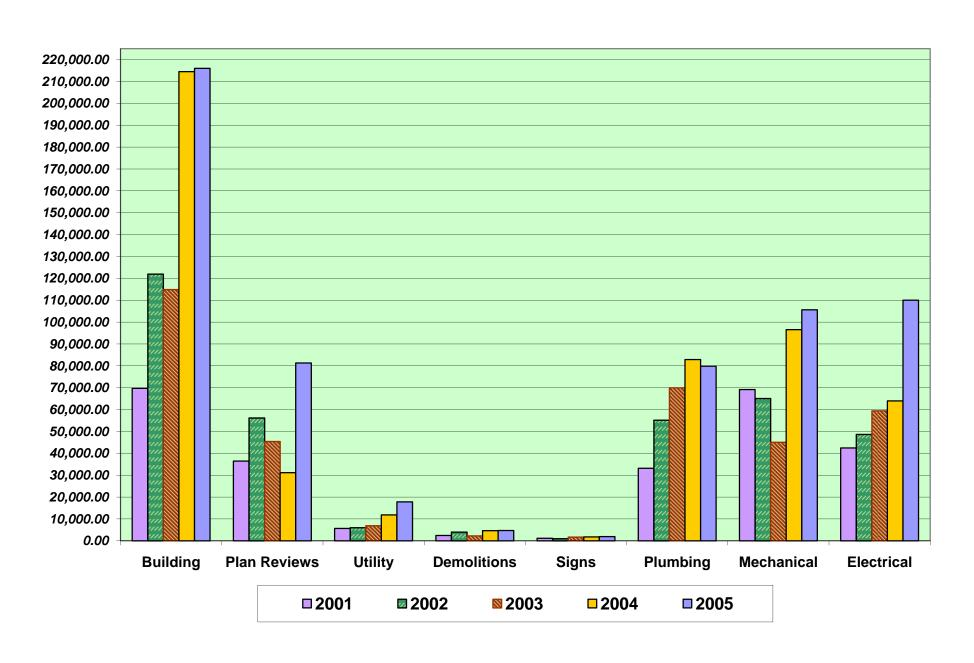
Building Safety Division is also helping to prepare a new rental housing registration program that will include the addition of another housing inspector and the increased ability to do systematic inspections of the City's rental properties for improved property maintenance.

The following reports and graphs are very informative of our busy 2005 and give a review of the last five years.

TOTAL BUILDING SAFETY REVENUE



TOTAL PERMIT REVENUE 2001-2005



COMMUNITY DEVELOPMENT SERVICES BUILDING SAFETY DIVISION YEAR 2005 TOTALS

PERMITS, LICENSES, EXAMS		
	Number	Fees
Activity	Issued	Collected
Building Permits	255	\$216,002.00
Plan Reviews	68	\$81,292.00
Utility Permits	251	\$17,812.00
Demolition Utility Permits	31	\$4,714.00
Sign Utility Permits	41	\$1,925.00
Plumbing Permits	564	\$79,842.00
HVAC Permits (Mech)	593	\$105,607.27
Electrical Permits	559	\$110,025.41
Temporary Certificates of Occupancy	29	\$1,360.00
Elevator Permits	143	\$7,150.00
Certified Housing Contract		\$19,443.00
Total Inspections for Year 2005	4983	
Gordon	447	
Clay	11	
Corey	2037	
Stephen	913	
Steve	1453	
Tim	2	
Miscellaneous	120	
Electrical Exams	12	\$600.00
Elect License-New	4	\$500.00
Elect License-Renew	85	\$10,875.00
Elect Non-Urbana	48	\$5,955.00
Transferred License		
TOTAL PERMIT FEES- Year 2005		\$617,219.68
TOTAL PERMITS- Year 2005	2362	.
TOTAL TEMPORARY C OF O'S	29	\$1,360.00
TOTAL INSPECTIONS	4983	
TOTAL ELEVATOR PERMITS	143	7,150.00
TOTAL CERTIFIED HOUSING CONTRACT	1	\$19,443.00
TOTAL ELECT EXAMS/LICENSES	133	17,930.00
GRAND TOTAL AMOUNT - 2005		663,102.68

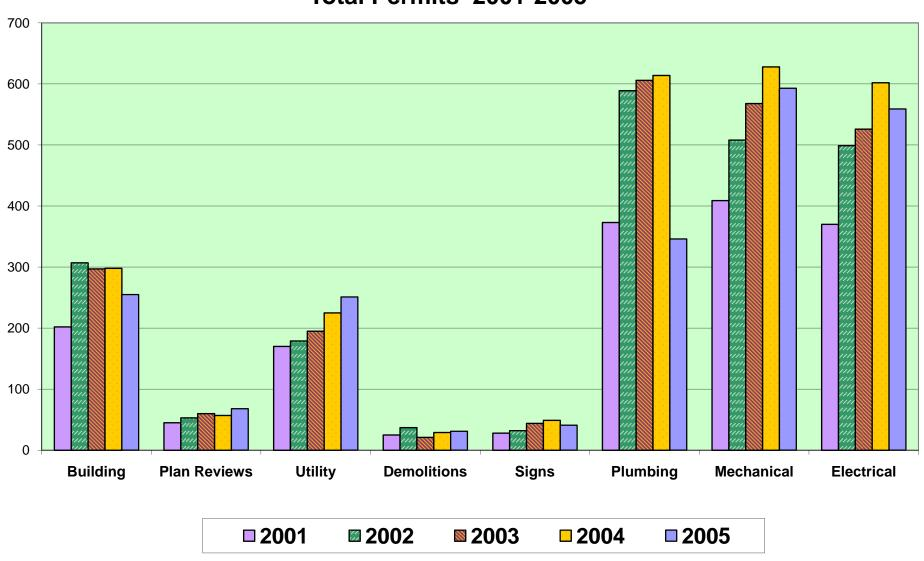
					FEE TOT	ALS FOR	YEAR 200	05					
	JAN	FEB	MARCH	APRIL	MAY	JUNE	JULY	AUG	SEPT	ост	NOV	DEC	YEAR TO DATE
BUILDING PERMITS	\$15,822.00	\$12,593.00	\$10,592.00	\$59,687.00	\$7,341.00	\$10,532.00	\$14,992.00	\$15,235.00	\$12,217.00	\$10,425.00	\$2,984.00	\$43,582.00	\$216,002.00
UTILITY PERMITS	\$0.00	\$115.00	\$2,582.00	\$411.00	\$1,287.00	\$1,123.00	\$763.00	\$2,028.00	\$720.00	\$890.00	\$6,935.00	\$958.00	\$17,812.00
DEMOLITION PERMITS	\$100.00	\$300.00	\$375.00	\$500.00	\$300.00	\$375.00	\$100.00	\$300.00	\$200.00	\$380.00	\$1,225.00	\$559.00	\$4,714.00
SIGN PERMITS	\$123.00	\$40.00	\$40.00	\$40.00	\$32.00	\$120.00	\$67.00	\$369.00	\$180.00	\$160.00	\$45.00	\$709.00	\$1,925.00
PLUMBING PERMITS	\$3,812.00	\$11,544.00	\$7,204.00	\$5,804.00	\$4,632.00	\$10,776.00	\$5,028.00	\$3,766.00	\$4,152.00	\$7,908.00	\$13,312.00	\$1,904.00	\$79,842.00
HVAC PERMIT (MECH)	\$9,150.00	\$2,724.00	\$6,360.28	\$5,970.00	\$8,793.50	\$8,328.00	\$9,041.00	\$20,482.23	\$5,163.30	\$15,735.00	\$4,804.00	\$9,055.96	\$105,607.27
ELECTRICAL PERMITS	\$8,935.00	\$5,655.66	\$34,139.00	\$4,124.00	\$2,093.00	\$5,221.58	\$5,511.00	\$17,305.92	\$10,687.75	\$4,499.00	\$8,370.50	\$3,483.00	\$110,025.41
YEAR FEE TOTALS ONLY	\$37,942.00	\$32,971.66	\$61,292.28	\$76,536.00	\$24,478.50	\$36,475.58	\$35,502.00	\$59,486.15	\$33,320.05	\$39,997.00	\$37,675.50	\$60,250.96	\$535,927.68
PLAN REVIEWS	\$19,102.00	\$3,007.00	\$583.00	\$16,156.00	\$731.00	\$7,757.00	\$8,225.00	\$7,752.00	\$5,660.00	\$3,889.00	\$1,526.00	\$6,904.00	\$81,292.00
TEMPORARY C OF O'S	\$200.00	\$350.00	\$75.00	\$25.00	\$25.00	\$50.00	\$100.00	\$175.00	\$25.00	\$200.00	\$25.00	\$110.00	\$1,360.00
ELECTRICAL EXAMS	\$0.00	\$0.00	\$100.00	\$0.00	\$0.00	\$150.00	\$0.00	\$0.00	\$100.00	\$0.00	\$0.00	\$250.00	\$600.00
ELECTRICAL LICENSE-NEW	\$0.00	\$0.00	\$250.00	\$0.00	\$0.00	\$125.00	\$0.00	\$0.00	\$125.00	\$0.00	\$0.00	\$0.00	\$500.00
ELECTRICAL LICENSE-RENEW	\$550.00	\$250.00	\$200.00	\$0.00	\$0.00	\$0.00	\$9,000.00	\$750.00	\$0.00	\$125.00	\$0.00	\$0.00	\$10,875.00
ELECTRICAL NON- URBANA TRANSFERRED LICENSE	\$375.00	\$500.00	\$125.00	\$1,125.00	\$1,000.00	\$1,000.00	\$500.00	\$500.00	\$125.00	\$250.00	\$250.00	\$205.00	\$5,955.00
ELECTRICAL LICENSE FEE TOTALS	\$925.00	\$750.00	\$675.00	\$1,125.00	\$1,000.00	\$1,275.00	\$9,500.00	\$1,250.00	\$350.00	\$375.00	\$250.00	\$455.00	\$17,930.00
ELEVATOR PERMITS	\$0.00	\$0.00	\$0.00	\$0.00	\$0.00	\$0.00	\$0.00	\$0.00	\$0.00	\$0.00	\$0.00	\$7,150.00	\$7,150.00
CERTIFIED HOUSING CONTRACT	\$0.00	\$0.00	\$0.00	\$19,443.00	\$0.00	\$0.00	\$0.00	\$0.00	\$0.00	\$0.00	\$0.00	\$0.00	\$19,443.00
YEAR TOTALS FOR THE MONTH-only includes group totals	\$58,169.00	\$37,078.66	\$62,625.28	\$93,842.00	\$26,234.50	\$45,557.58	\$53,327.00	\$68,663.15	\$39,355.05	\$44,461.00	\$39,476.50	\$67,719.96	\$636,509.68
group totals	\$30,100.00	\$37,070.00	432,020.20	\$50,0 IZ.00	ΨΞ0, Ξ 0 1.00	\$ 10,001.00	\$30,021.00		AL of Bldg, P				\$663,102.68

			PERM	MIT TOTA	LS FO	R YEAF	R 2005						
	JAN	FEB	MARCH	APRIL	MAY	JUNE	JULY	AUG	SEPT	ост	NOV	DEC	YEAR TO DATE
BUILDING PERMITS	19	20	36	33	24	19	11	23	27	25	7	11	255
UTILITY PERMITS	0	5	21	16	47	29	23	27	20	23	20	20	251
DEMOLITION PERMITS	1	3	3	5	3	3	1	3	2	2	1	4	31
SIGN PERMITS	6	2	2	2	1	3	2	2	4	4	2	11	41
PLUMBING PERMITS	46	41	62	67	48	57	36	43	48	43	35	38	564
MECHANICAL PERMITS	42	38	49	37	72	57	55	52	61	56	38	36	593
ELECTRICAL PERMITS	58	45	53	50	34	60	36	69	51	39	41	23	559
YEAR PERMIT TOTALS ONLY	172	154	226	210	229	228	164	219	213	192	144	143	2294
PLAN REVIEWS	4	4	1	8	2	5	4	8	9	11	4	8	68
TEMP C OF O'S	5	8	3	1	1	2	1	4	1	0	1	2	29
ELECTRICAL EXAMS	0	0	2	0	0	3	0	0	2	0	0	5	12
ELECTRICAL LICENSE-NEW	0	0	2	0	0	1	0	0	1	0	0	0	4
ELECTRICAL LICENSE RENEWALS	4	1	2	0	0	0	72	5	0	1	0	0	85
ELECT NON-URBANA TRANSFERRED LICENSE	3	4	1	9	8	8	4	4	1	2	2	2	48
ELECTRICAL LICENSE TOTALS	7	5	7	9	8	12	76	9	4	3	2	7	149
ELEVATOR PERMITS	0	0	0	0	0	0	0	0	0	0	0	143	143
CERTIFIED HOUSING CONTRACT	0	0	0	1	0	0	0	0	0	0	0	0	1
YEAR TOTALS FOR THE MONTH-only includes group totals	188	171	237	228	240	247	245	240	227	206	151	160	2540
INSPECTION TOTALS	268	268	387	437	480	521	397	553	457	469	465	281	4983

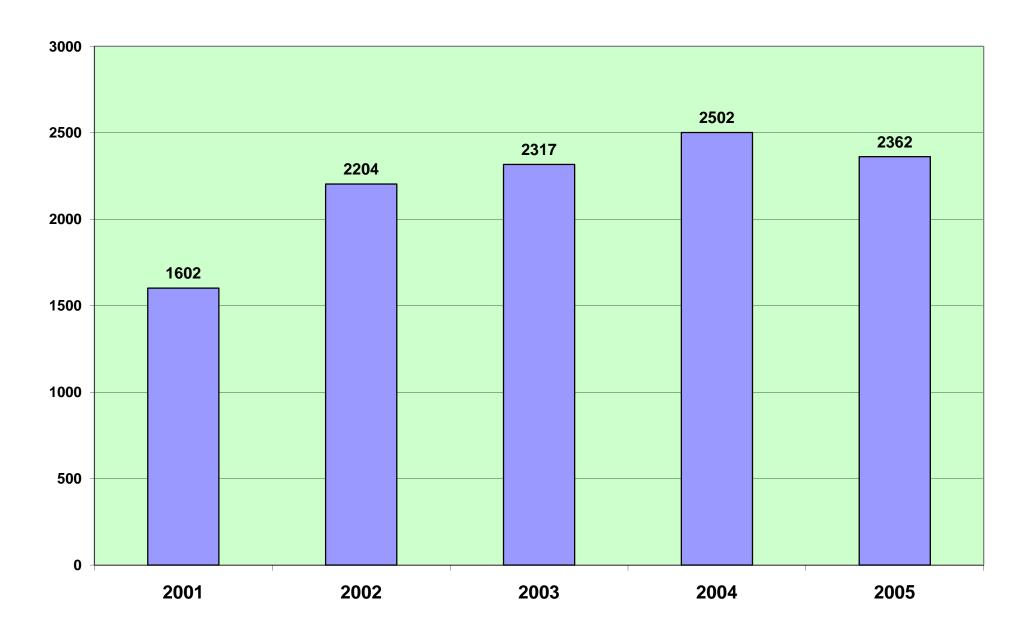
2001 – 2005 URBANA HOUSING PERMITS

		# Bldgs	# Units
YEAR	USE	Added	Added
2001	SFR	83	83
	MFR	2	57
	DUP	1	2
	SFR-x	0	0
2002	SFR	176	176
	MFR	4	62
	DUP	1	2
	SFR-x	0	0
2003	SFR	159	159
	MFR	5	164
	DUP	3	6
	SFR-x	3	3
2004	SFR	155	155
	MFR	6	84
	DUP	3	6
	SFR-x	17	17
2005	SFR	102	102
	MFR	4	68
	DUP	2	4
	SFR-x	10	10

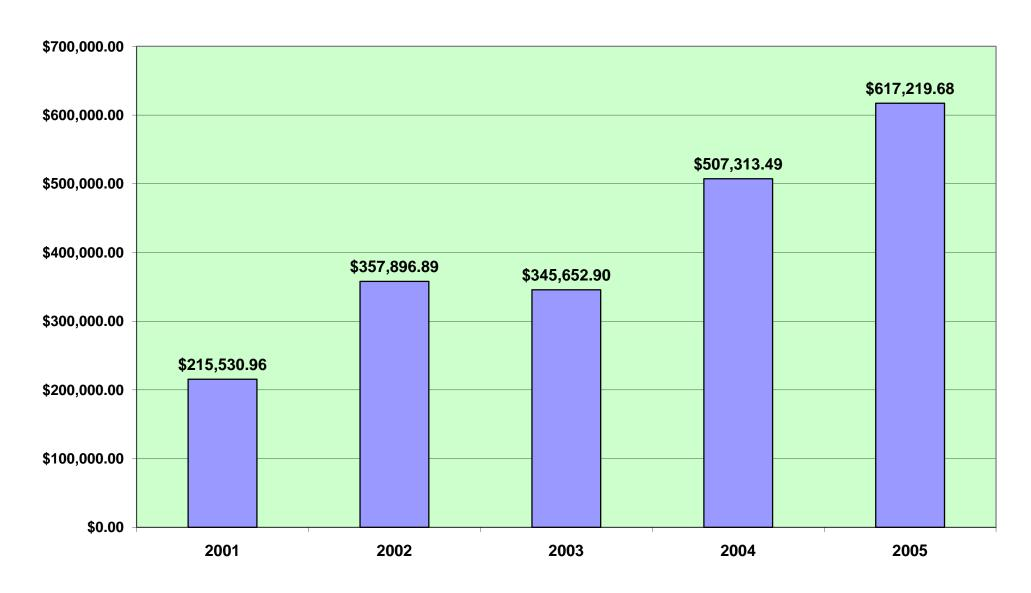
Total Permits 2001-2005



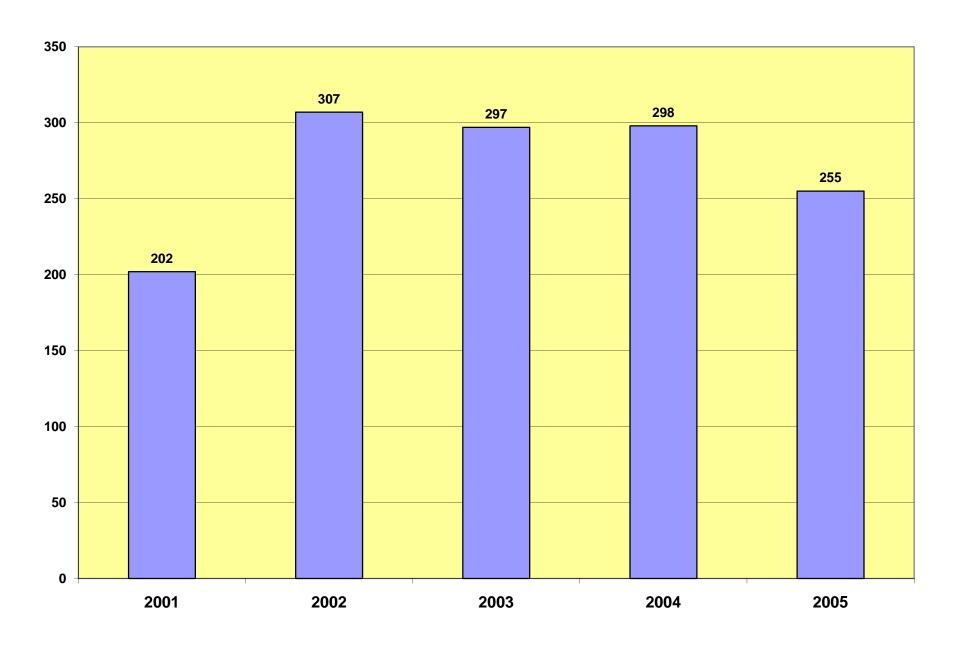
TOTAL NUMBER OF PERMITS 2001-2005



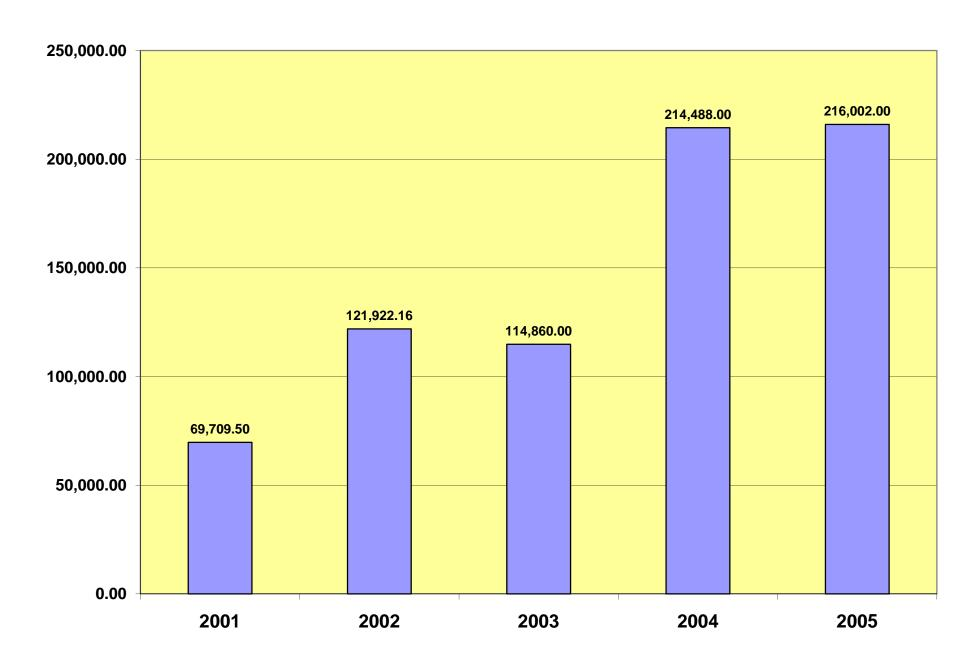
PERMIT REVENUE TOTAL 2001-2005



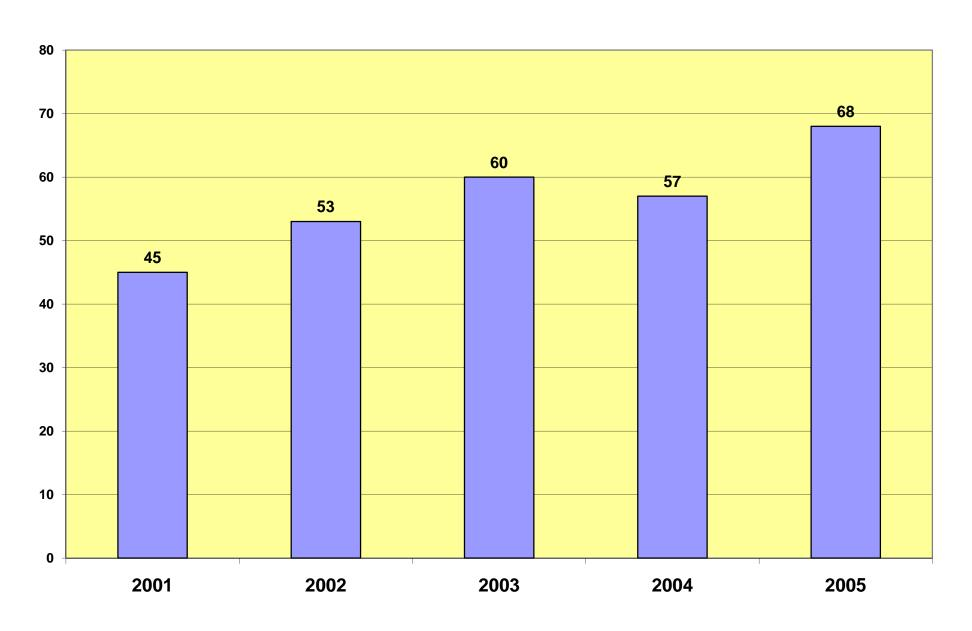
TOTAL NUMBER BUILDING PERMITS ISSUED 2001-2005



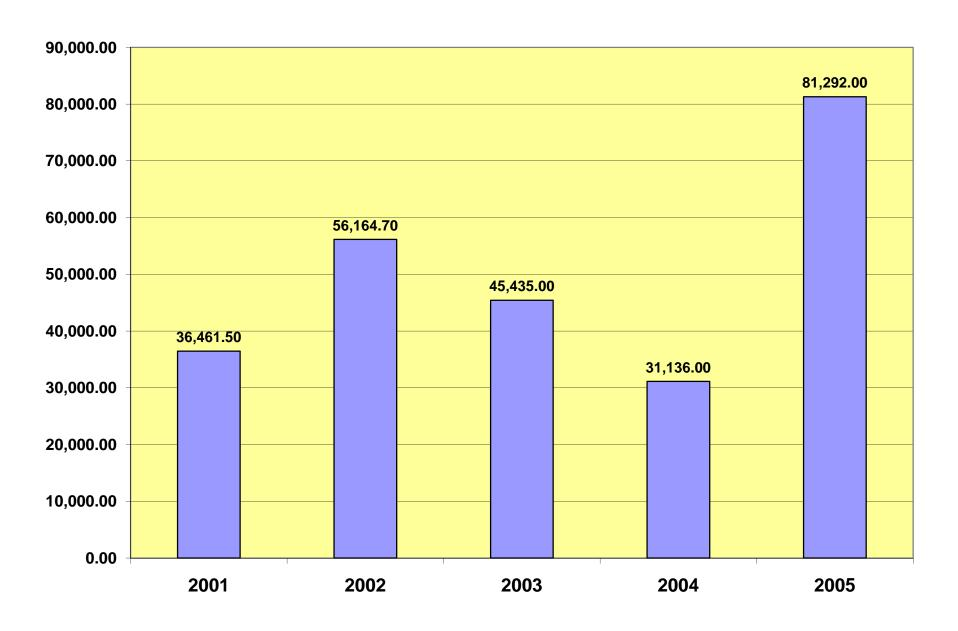
TOTAL BUILDING PERMIT REVENUE OF PERMIT FEES 2001-2005



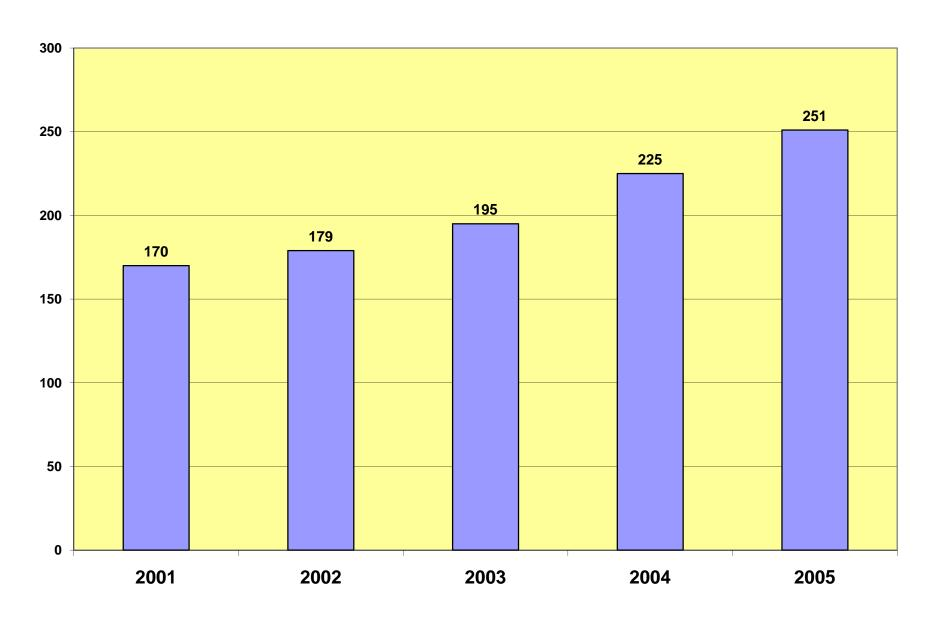
TOTAL NUMBER OF PLAN REVIEWS 2001-2005



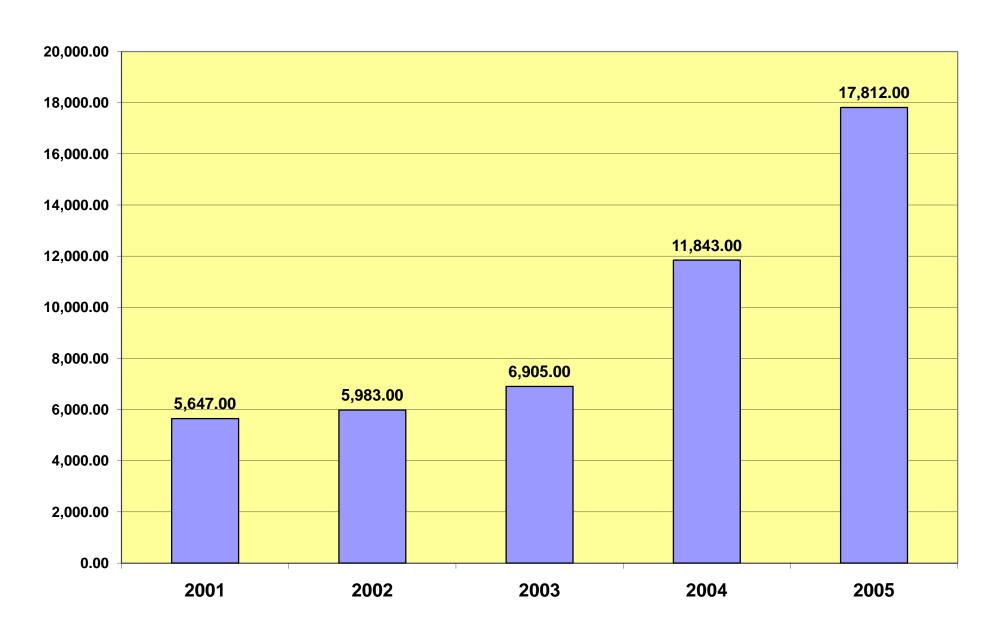
TOTAL PLAN REVIEW FEES 2001-2005



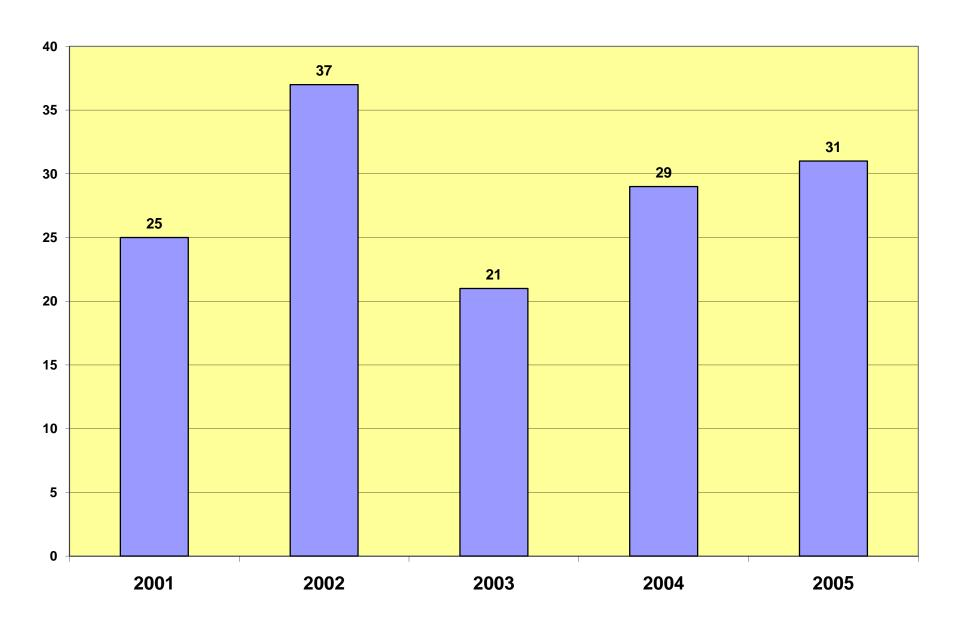
TOTAL NUMBER OF UTILITY PERMITS 2001-2005



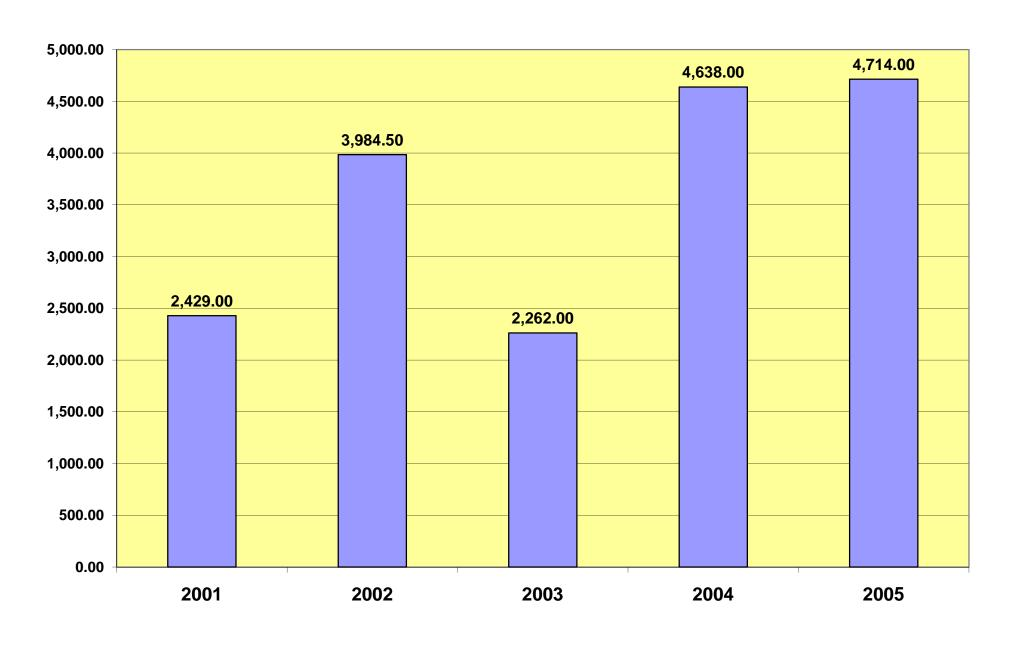
TOTAL UTILITY PERMIT FEES 2001-2005



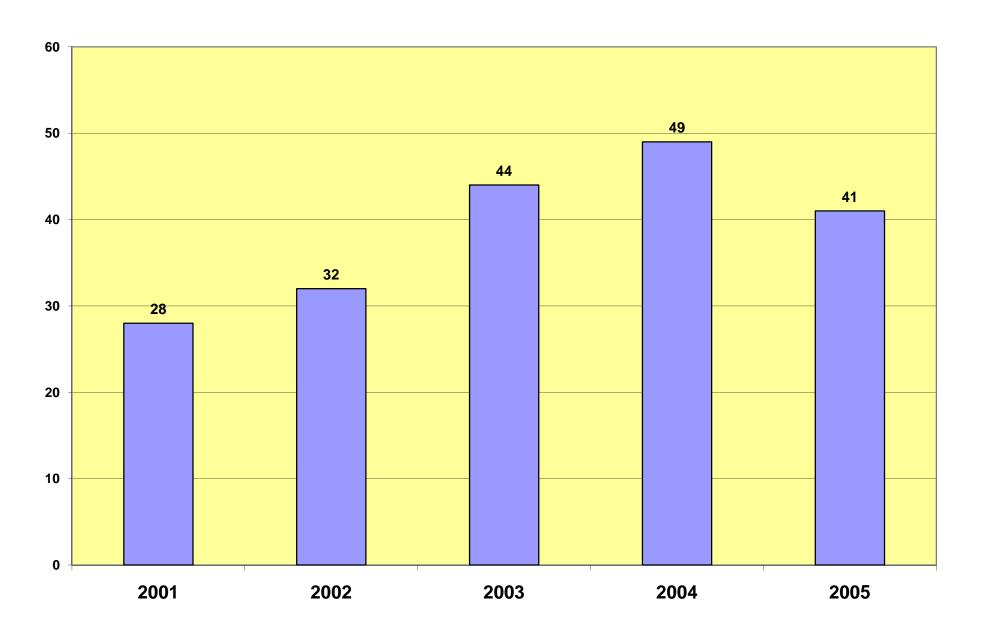
TOTAL NUMBER OF DEMOLITIONS 2001-2005



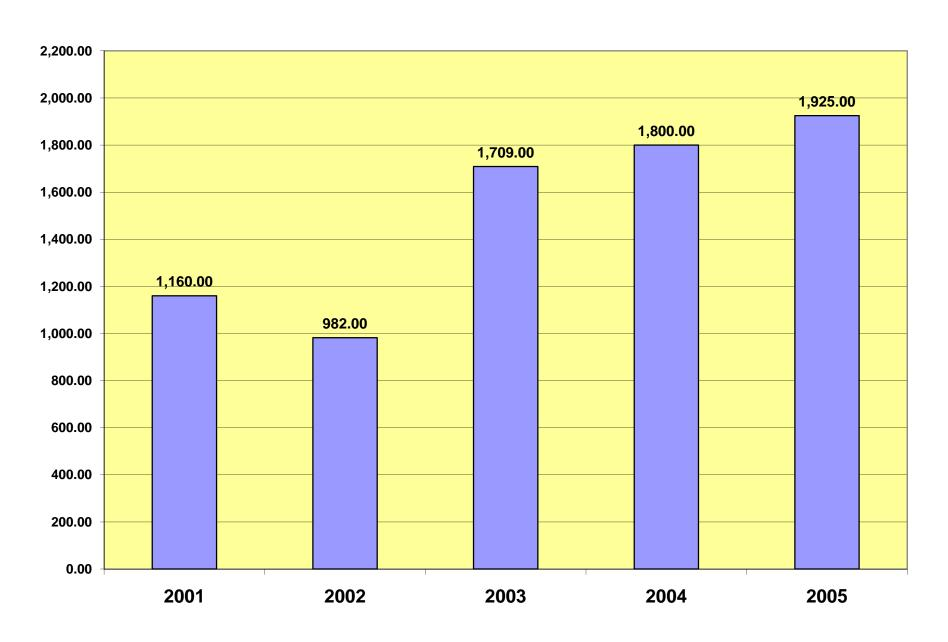
TOTAL DEMOLITION FEES 2001-2005



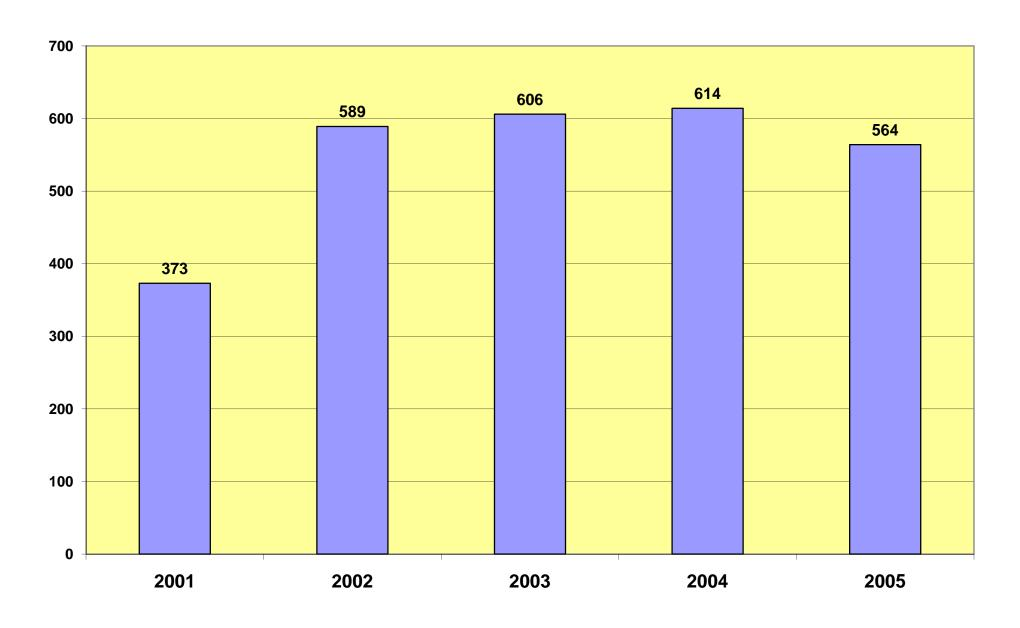
TOTAL NUMBER OF SIGN PERMITS 2001-2005



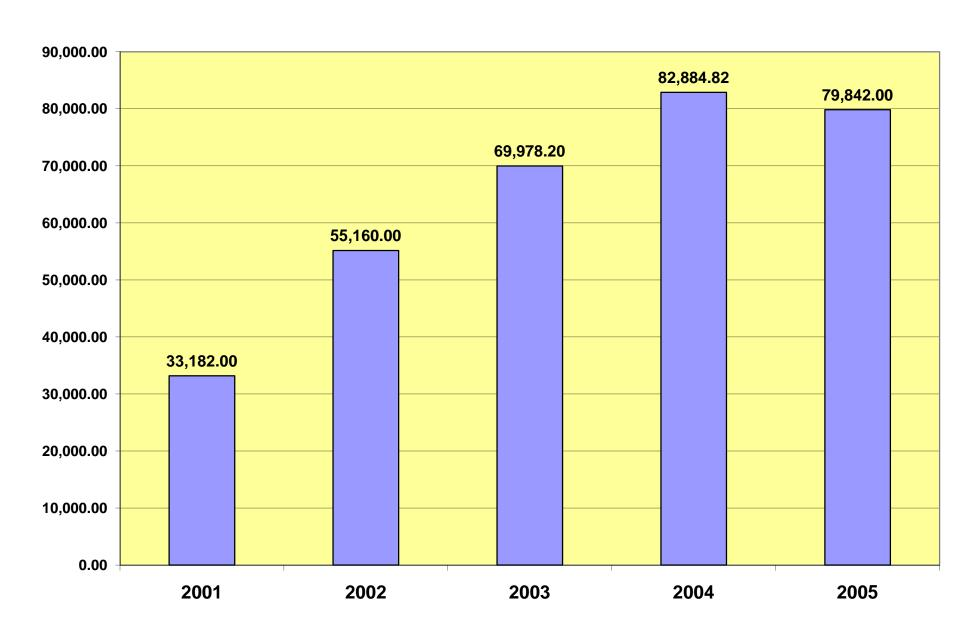
TOTAL SIGN PERMIT FEES 2001-2005



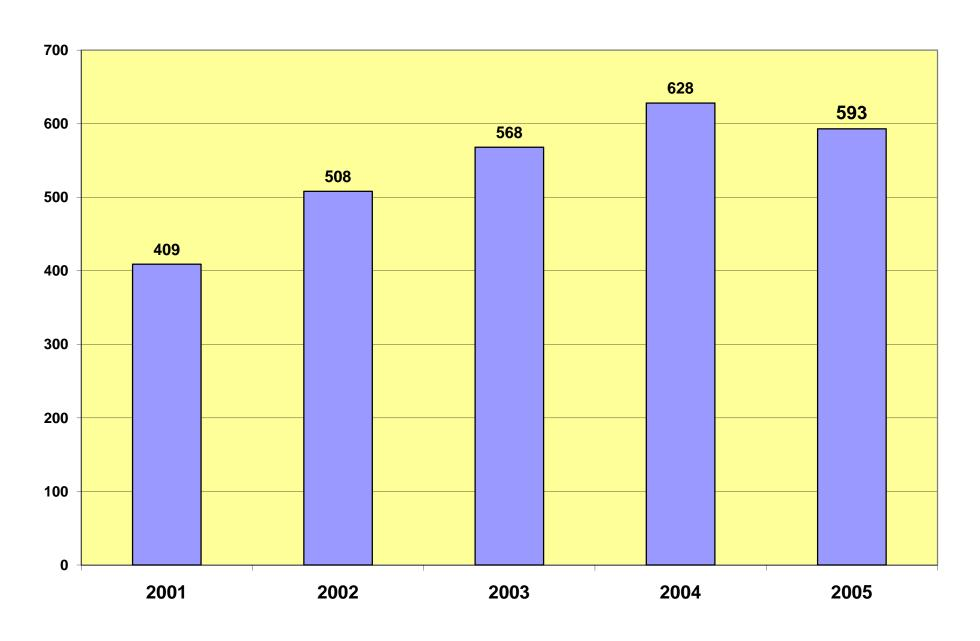
TOTAL NUMBER OF PLUMBING PERMITS 2001-2005



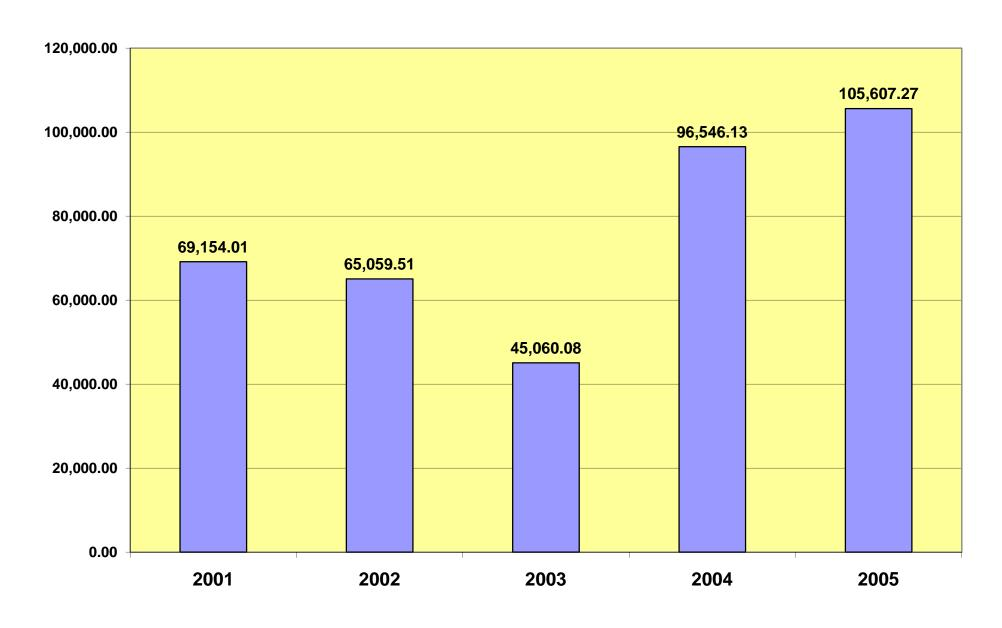
TOTAL PLUMBING PERMIT FEES 2001-2005



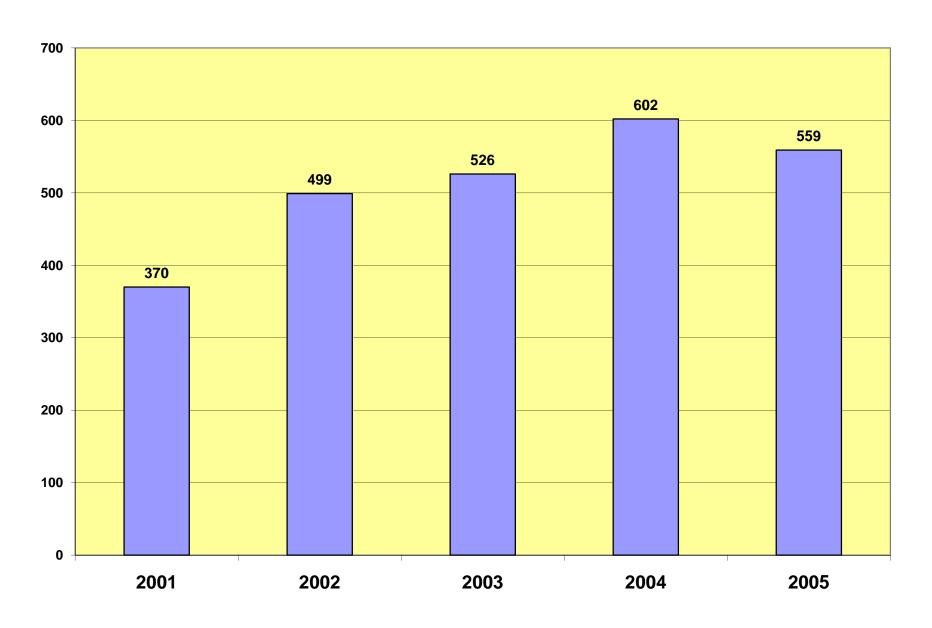
TOTAL NUMBER OF MECHANICAL PERMITS 2001-2005



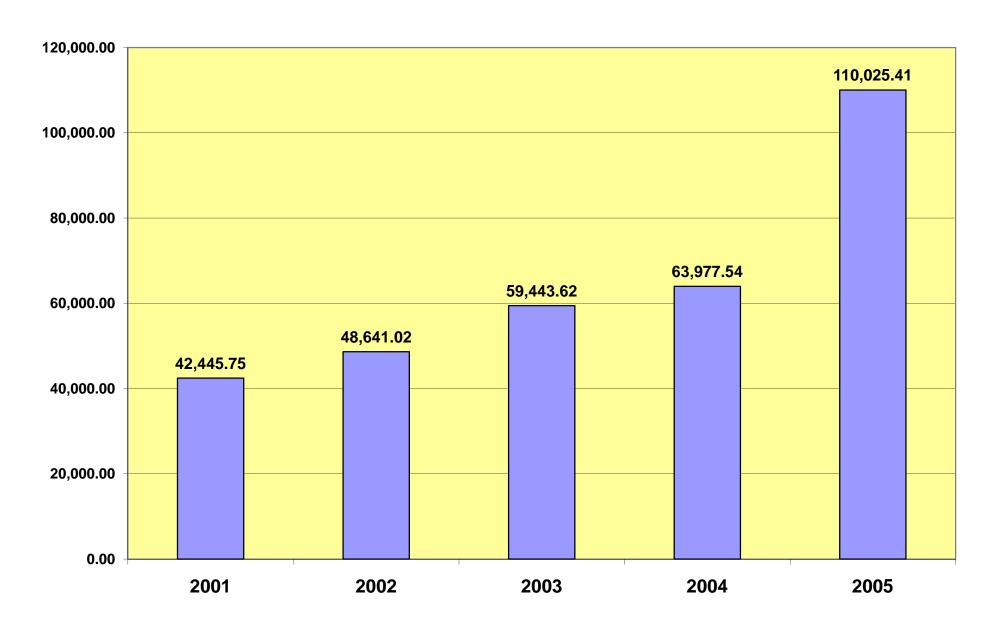
TOTAL MECHANICAL PERMIT FEES 2001-2005



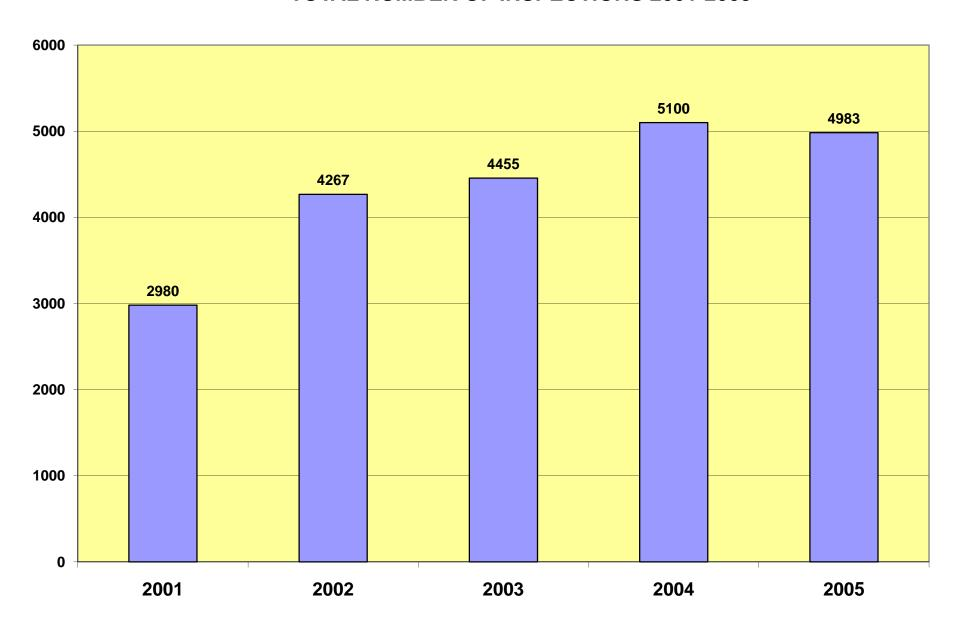
TOTAL NUMBER OF ELECTRICAL PERMITS 2001-2005



TOTAL ELECTRICAL PERMIT FEES 2001-2005



TOTAL NUMBER OF INSPECTIONS 2001-2005



TOTAL NUMBER OF INSPECTIONS MADE 2001 - 2005

YEAR 2005	JAN	FEB	MARCH	APRIL	MAY	JUNE	JULY	AUG	SEPT	ОСТ	NOV	DEC	YEAR TO DATE
GRS	57	24	19	31	47	29	37	58	57	29	27	32	447
SRC	51	35	49	66	75	108	57	103	64	115	131	59	913
TGM	76	88	122	100	140	176	136	169	120	148	123	55	1453
CWI	83	120	194	206	215	205	162	216	170	168	167	131	2037
CRB	0	0	0	0	0	0	3	4	0	1	0	3	11
RLB	0	0	0	0	1	0	0	0	0	0	1	0	2
Miscellaneous	1	1	3	34	2	3	2	3	46	8	16	1	120
MONTHLY TOTALS	268	268	387	437	480	521	397	553	457	469	465	281	4983
YEAR 2004	JAN	FEB	MARCH	APRIL	MAY	JUNE	JULY	AUG	SEPT	OCT	NOV	DEC	YEAR TO DATE
GRS	21	10	19	11	11	32	41	118	65	22	41	40	431
SRC	59	52	47	58	111	87	94	77	89	73	97	80	924
TGM	105	130	139	125	121	136	148	115	66	96	101	114	1396
CWI	159	101	267	287	222	214	226	201	188	195	134	102	2296
CRB	0	0	0	1	0	0	0	0	2	0	0	0	3
Miscellaneous	1	4	1	8	2	3	13	0	2	2	13	1	50
MONTHLY TOTALS	345	297	473	490	467	472	522	511	412	388	386	337	5100
YEAR 2003	JAN	FEB	MARCH	APRIL	MAY	JUNE	JULY	AUG	SEPT	OCT	NOV	DEC	YEAR TO DATE
GRS	53	24	4	11	1	7	5	6	12	18	26	17	184
SRC	180	85	71	70	70	84	77	79	44	54	44	81	939
TGM	95	108	107	94	97	103	146	135	148	117	122	135	1407
CWI	0	24	151	133	170	153	181	198	184	216	178	211	1799
CRB	0	0	0	0	0	0	0	1	0	1	1	2	5
Miscellaneous	3	3	0	1	21	3	16	5	23	0	3	43	121
MONTHLY TOTALS	331	244	333	309	359	350	425	424	411	406	374	489	4455

TOTAL NUMBER OF INSPECTIONS MADE 2001 - 2005

	JAN	FEB	MARCH	APRIL	MAY	JUNE	JULY	AUG	SEPT	OCT	NOV	DEC	YEAR TO DATE
CPG	23	5	3	0	0	0	0	0	0	0	0	0	3′
GRS	136	94	76	128	71	108	135	126	128	74	79	86	1241
SRC	69	57	60	54	98	67	148	172	106	156	183	94	1264
TGM	83	70	77	86	93	105	111	95	96	147	133	121	1217
MDN	16	9	22	54	33	44	24	37	48	123	26	0	436
Miscellaneous	7	0	13	4	2	5	1	1	6	0	33	6	78
MONTHLY TOTALS	334	235	251	326	297	329	419	431	384	500	454	307	4267
YEAR 2001	JAN	FEB	MARCH	APRIL	MAY	JUNE	JULY	AUG	SEPT	ост	NOV	DEC	YEAR TO DATE
YEAR 2001 CPG	JAN 6	FEB 18	MARCH 6	APRIL 10	MAY 7	JUNE 3	JULY 6	AUG 7	SEPT 20	OCT 17	NOV 31	DEC 17	
													148
CPG	6	18	6	10	7	3	6	7	20	17	31	17	148 941
CPG GRS	6 49	18 68	6 73	10 67	7 75	3 83	6 75	7	20 78	17 102	31 108	17 83	148 941 753
CPG GRS SRC	6 49 96	18 68 38	6 73 54	10 67 55	7 75 50	3 83 57	6 75 81	7 80 64	20 78 71	17 102 82	31 108 67	17 83 38	148 941 753 836
CPG GRS SRC TGM	6 49 96 59	18 68 38 63	6 73 54 71	10 67 55 55	7 75 50 68	3 83 57 82	6 75 81 89	7 80 64 59	20 78 71 75	17 102 82 80	31 108 67 66	17 83 38 69	YEAR TO DATE 148 941 753 836 242 60

COMMUNITY DEVELOPMENT SERVICES BUILDING SAFETY DIVISION YEAR 2004 TOTALS

PERMITS, LICENSES, EXAMS		
Activity	Number Issued	Fees Collected
	1001101	
Building Permits	298	\$214,488.00
Utility Permits	225	\$11,843.00
Demolition Utility Permits	29	\$4,638.00
Sign Utility Permits	49	\$1,800.00
Plumbing Permits	614	\$82,884.82
HVAC Permits (Mech)	628	\$96,546.13
Electrical Permits	602	\$63,977.54
Plan Reviews	57	\$31,136.00
Temporary Certificates of Occupancy	101	\$3,450.00
Elevator Permits	143	\$7,150.00
Certified Housing Contract	1	\$19,440.00
Total Inspections for YEAR 2004	5100	
Gordon	431	
Clay	3	
Corey	2296	
Steve	924	
Tim	1396	
Miscellaneous	50	
Electrical Exams	11	\$550.00
Electrical License - New	2	\$225.00
Elect License-Renew	72	\$9,000.00
Elect Non-Urbana	45	\$5,625.00
Transferred License		. ,
TOTAL PERMIT FEES- Year 2004		\$507,313.49
TOTAL PERMITS- Year 2004	2445	•
TOTAL TEMPORARY C OF O'S	101	\$3,450.00
TOTAL INSPECTIONS	5100	+- ,
TOTAL CERTIFIED HOUSING CONTRACT		\$19,440.00
TOTAL ELEVATOR PERMITS	143	\$7,150.00
TOTAL ELECT LICENSES	130	15,400.00
GRAND TOTAL AMOUNT - 2004		552,753.49

			PERM	IIT TOTA	LS FC	R YEA	R 2004						
	JAN	FEB	MARCH	APRIL	MAY	JUNE	JULY	AUG	SEPT	ост	NOV	DEC	YEAR TO DATE
BUILDING PERMITS	18	25	18	31	30	40	34	30	23	17	12	20	298
UTILITY PERMITS	10	5	13	23	29	27	15	31	25	19	17	11	225
DEMOLITION PERMITS	0	0	5	3	3	4	2	0	1	6	0	5	29
SIGN PERMITS	4	3	4	2	6	3	2	6	4	5	8	2	49
PLUMBING PERMITS	27	50	44	63	47	76	74	76	47	44	33	33	614
MECHANICAL PERMITS	36	64	38	55	60	61	66	52	54	45	60	37	628
ELECTRICAL PERMITS	61	32	51	43	51	61	61	89	40	36	37	40	602
YEAR PERMIT TOTALS ONLY	156	179	173	220	226	272	254	284	194	172	167	148	2445
PLAN REVIEWS	6	3	1	9	4	7	4	1	10	5	5	2	57
TEMP C OF O'S	11	13	15	9	12	14	4	12	1	3	2	5	101
ELECTRICAL EXAMS	0	1	0	0	1	0	0	0	5	0	0	4	11
ELECTRICAL LICENSE-NEW	0	0	1	0	0	0	0	0	1	0	0	0	2
ELECTRICAL LICENSE RENEWALS	0	0	0	0	0	51	15	4	2	0	0	0	72
ELECT NON-URBANA TRANSFERRED LICENSE	4	3	1	4	10	5	1	8	1	1	4	3	45
ELECTRICAL LICENSE TOTALS	4	4	2	4	11	56	16	12	9	1	4	7	130
ELEVATOR PERMITS	0	0	0	0	0	0	0	0	0	0	0	143	143
CERTIFIED HOUSING CONTRACT	0	0	0	1	0	0	0	0	0	0	0	0	1
YEAR TOTALS FOR THE MONTH- only includes group totals	177	199	191	242	253	349	278	309	214	181	178	162	2733
INSPECTION TOTALS	343	296	471	490	464	472	520	501	409	384	373	330	5053

				F	EE TOT	ALS FOR	YEAR 2	2004					
	JAN	FEB	MARCH	APRIL	MAY	JUNE	JULY	AUG	SEPT	ост	NOV	DEC	YEAR TO DATE
BUILDING PERMITS	\$2,744.00	\$7,839.00	\$7,245.00	\$13,122.00	\$10,027.00	\$115,334.00	\$11,679.00	\$8,116.00	\$18,313.00	\$7,131.00	\$8,394.00	\$4,544.00	\$214,488.00
UTILITY PERMITS	\$1,311.00	\$160.00	\$351.00	\$1,170.00	\$1,113.00	\$1,303.00	\$524.00	\$1,065.00	\$1,038.00	\$2,905.00	\$425.00	\$469.00	\$11,834.00
DEMOLITION PERMITS	\$0.00	\$0.00	\$435.00	\$333.00	\$300.00	\$650.00	\$100.00	\$0.00	\$35.00	\$2,505.00	\$0.00	\$280.00	\$4,638.00
SIGN PERMITS	\$86.00	\$60.00	\$140.00	\$40.00	\$140.00	\$160.00	\$60.00	\$355.00	\$100.00	\$140.00	\$479.00	\$40.00	\$1,800.00
PLUMBING PERMITS	\$4,100.00	\$4,088.00	\$4,316.00	\$6,896.82	\$8,308.00	\$11,236.00	\$9,048.00	\$8,288.00	\$4,288.00	\$4,212.00	\$14,872.00	\$3,232.00	\$82,884.82
HVAC PERMIT (MECH)	\$2,645.00	\$6,600.00	\$1,918.00	\$2,732.00	\$7,868.00	\$4,797.00	\$6,629.49	\$3,605.00	\$12,566.60	\$31,958.00	\$5,492.00	\$9,735.04	\$96,546.13
ELECTRICAL PERMITS	\$3,332.00	\$4,312.75	\$2,945.00	\$2,161.00	\$4,376.37	\$6,314.76	\$5,506.50	\$15,482.31	\$3,197.00	\$3,645.00	\$9,933.85	\$2,771.00	\$63,977.54
YEAR FEE TOTALS ONLY	\$14,218.00	\$23,059.75	\$17,350.00	\$26,454.82	\$32,132.37	\$139,794.76	\$33,546.99	\$36,911.31	\$39,537.60	\$52,496.00	\$39,595.85	\$21,071.04	\$476,168.49
PLAN REVIEWS	\$1,956.00	\$1,305.00	\$1,000.00	\$4,503.00	\$963.00	\$7,181.00	\$1,170.00	\$1,709.00	\$4,692.00	\$2,060.00	\$3,072.00	\$1,525.00	\$31,136.00
TEMPORARY C OF O'S	\$350.00	\$625.00	\$375.00	\$225.00	\$375.00	\$350.00	\$250.00	\$300.00	\$100.00	\$150.00	\$225.00	\$125.00	\$3,450.00
ELECTRICAL EXAMS	\$0.00	\$50.00	\$0.00	\$0.00	\$50.00	\$0.00	\$0.00	\$0.00	\$250.00	\$0.00	\$0.00	\$200.00	\$550.00
ELECTRICAL LICENSE-NEW	\$0.00	\$0.00	\$100.00	\$0.00	\$0.00	\$0.00	\$0.00	\$0.00	\$125.00	\$0.00	\$0.00	\$0.00	\$225.00
ELECTRICAL LICENSE-RENEW	\$0.00	\$0.00	\$0.00	\$0.00	\$0.00	\$6,375.00	\$1,875.00	\$500.00	\$250.00	\$0.00	\$0.00	\$0.00	\$9,000.00
ELECTRICAL NON- URBANA TRANSFERRED LICENSE	\$500.00	\$375.00	\$125.00	\$500.00	\$1,250.00	\$625.00	\$125.00	\$1,000.00	\$125.00	\$125.00	\$500.00	\$375.00	\$5,625.00
ELECTRICAL LICENSE FEE TOTALS	\$500.00	\$425.00	\$225.00	\$500.00	\$1,300.00	\$7,000.00	\$2,000.00	\$1,500.00	\$750.00	\$125.00	\$500.00	\$575.00	\$15,400.00
ELEVATOR PERMITS	\$0.00	\$0.00	\$0.00	\$0.00	\$0.00	\$0.00	\$7,150.00	\$0.00	\$0.00	\$0.00	\$0.00	\$0.00	\$7,150.00
CERTIFIED HOUSING	\$0.00	\$0.00	\$0.00	\$0.00	\$0.00	\$0.00	\$0.00	\$0.00	\$0.00	\$0.00	\$0.00	\$19,440.00	\$19,440.00
YEAR TOTALS FOR THE MONTH-only includes group totals	\$17,024.00	\$25,414.75	\$18,950.00	\$31,682.82	\$34,770.37	\$154,325.76	\$36,966.99	\$40,420.31	\$45,079.60	\$54,831.00	\$43,392.85	\$23,296.04	\$526,154.49
y						, , , , , , ,		, , , , , , , , , , , , , , , , , , , ,		, , , , , , , , , , , , , , , , , , , ,	CofO, Elect, F	, , , , , , , ,	\$552,744.49

COMMUNITY DEVELOPMENT SERVICES BUILDING SAFETY DIVISION YEAR 2003 TOTALS

PERMITS, LICENSES, EXAMS		
T ENWITO, EIGENGEO, EXAMO	Number	Fees
Activity	Issued	Collected
Building Permits	297	\$114,860.00
Plan Reviews	60	\$45,435.00
Utility Permits	195	\$6,905.00
Demolition Utility Permits	21	\$2,262.00
Sign Utility Permits	44	\$1,709.00
Plumbing Permits	606	\$69,978.20
HVAC Permits (Mech)	568	\$45,060.08
Electrical Permits	526	\$59,443.62
Temporary Certificates of Occupancy	85	\$3,280.00
Certified Housing Contract	1	\$18,695.00
Elevator Permits 2003-2004	139	\$6,950.00
Total Inspections for Year	4455	
Gordon	184	
Clay	5	
Corey	1799	
Steve	939	
Tim	1407	
Miscellaneous	121	
Electrical Exams	5	\$120.00
Elect License-New	0	\$0.00
Elect License-Renew	84	\$10,525.00
Elect Non-Urbana	30	\$3,250.00
Transferred License		, ,
TOTAL PERMIT FEES-2003		\$345,652.90
TOTAL PERMITS-2003	2317	
TOTAL TEMPORARY C OF O'S	85	\$3,280.00
TOTAL INSPECTIONS	4455	
TOTAL ELEVATOR PERMITS 2003-04	139	\$6,950.00
TOTAL CERTIFIED HOUSING CONTRACT		\$18,695.00
TOTAL ELECT EXAMS/LICENSES	119	13,895.00
GRAND TOTAL AMOUNT		388,472.90

PERMIT TOTALS FOR YEAR 2003													
	JAN	FEB	MARCH	APRIL	MAY	JUNE	JULY	AUG	SEPT	ост	NOV	DEC	YEAR TO DATE
BUILDING PERMITS	11	12	11	29	40	33	24	22	20	52	29	14	297
UTILITY PERMITS	5	7	9	20	27	26	16	26	18	22	9	10	195
DEMOLITION PERMITS	3	1	1	2	0	1	0	3	2	3	3	2	21
SIGN PERMITS	0	3	5	8	2	7	3	4	1	4	4	3	44
PLUMBING PERMITS	25	26	55	48	64	78	42	40	51	75	58	44	606
MECHANICAL PERMITS	22	38	44	50	47	30	66	41	58	65	64	43	568
ELECTRICAL PERMITS	44	23	39	38	36	56	49	44	51	41	50	55	526
YEAR PERMIT TOTALS ONLY	110	110	164	195	216	231	200	180	201	262	217	171	2257
PLAN REVIEWS	4	4	4	4	4	8	4	2	4	14	5	3	60
TEMP C OF O'S	1	5	14	13	5	9	14	2	2	5	5	10	85
ELECTRICAL EXAMS	0	0	2	0	0	3	0	0	0	0	0	0	5
ELECTRICAL LICENSE RENEWALS	0	0	0	3	0	43	31	4	2	0	0	1	84
ELECT NON-URBANA TRANSFERRED LICENSE	4	1	5	5	3	2	2	1	4	2	0	1	30
ELECTRICAL LICENSE TOTALS	4	1	7	8	3	48	33	5	6	2	0	2	119
Elevator Permits	0	0	0	0	0	0	0	0	0	139	0	0	139
CERTIFIED HOUSING CONTRACT			2		0	0	4	0	0				1
CERTIFIED HOUSING CONTRACT	0	0	0	0	0	0	1	0	0	0	0	0	<u>'</u>
YEAR TOTALS FOR THE MONTH-only includes group totals	119	120	189	220	228	296	251	189	213	283	227	186	2521
INSPECTION TOTALS	331	244	333	309	357	348	425	424	410	404	374	489	4448

				F	EE TOTA	LS FOR	YEAR 20	003					
	JAN	FEB	MARCH	APRIL	MAY	JUNE	JULY	AUG	SEPT	OCT	NOV	DEC	YEAR TO DATE
BUILDING PERMITS	\$4,934.00	\$8,000.00	\$2,373.00	\$8,438.00	\$15,162.00	\$11,118.00	\$6,991.00	\$6,813.00	\$6,688.00	\$28,106.00	\$9,083.00	\$7,154.00	\$114,860.00
UTILITY PERMITS	\$145.00	\$215.00	\$225.00	\$505.00	\$720.00	\$773.00	\$507.00	\$1,720.00	\$640.00	\$995.00	\$250.00	\$210.00	\$6,905.00
DEMOLITION PERMITS	\$300.00	\$161.00	\$100.00	\$100.00	\$0.00	\$35.00	\$0.00	\$300.00	\$450.00	\$170.00	\$511.00	\$135.00	\$2,262.00
SIGN PERMITS	\$0.00	\$120.00	\$155.00	\$519.00	\$80.00	\$225.00	\$60.00	\$80.00	\$20.00	\$137.00	\$190.00	\$123.00	\$1,709.00
PLUMBING PERMITS	\$4,380.00	\$3,760.00	\$6,695.00	\$3,045.00	\$6,300.00	\$9,700.00	\$2,920.20	\$2,988.00	\$5,204.00	\$14,238.00	\$4,680.00	\$6,068.00	\$69,978.20
HVAC PERMIT (MECH)	\$1,684.00	\$1,850.00	\$2,926.00	\$6,348.75	\$2,776.50	\$2,535.00	\$4,687.80	\$2,735.00	\$4,045.00	\$7,646.65	\$4,864.38	\$2,961.00	\$45,060.08
ELECTRICAL PERMITS	\$4,257.00	\$1,168.00	\$4,277.62	\$4,271.00	\$3,822.00	\$6,162.00	\$4,494.00	\$2,724.00	\$4,006.00	\$4,243.00	\$9,421.00	\$10,598.00	\$59,443.62
YEAR FEE TOTALS ONLY	\$15,700.00	\$15,274.00	\$16,751.62	\$23,226.75	\$28,860.50	\$30,548.00	\$19,660.00	\$17,360.00	\$21,053.00	\$55,535.65	\$28,999.38	\$27,249.00	\$300,217.90
										·			
PLAN REVIEWS	\$1,711.00	\$9,835.00	\$1,152.00	\$2,265.00	\$1,563.00	\$5,085.00	\$1,175.00	\$923.00	\$1,400.00	\$8,843.00	\$3,233.00	\$8,250.00	\$45,435.00
TEMPORARY C OF O'S	\$25.00	\$125.00	\$350.00	\$325.00	\$200.00	\$400.00	\$750.00	\$50.00	\$50.00	\$360.00	\$260.00	\$385.00	\$3,280.00
ELECTRICAL EXAMS	\$0.00	\$0.00	\$60.00	\$0.00	\$0.00	\$60.00	\$0.00	\$0.00	\$0.00	\$0.00	\$0.00	\$0.00	\$120.00
ELECTRICAL LICENSE- RENEW	\$0.00	\$0.00	\$0.00	\$400.00	\$0.00	\$5,375.00	\$3,875.00	\$500.00	\$250.00	\$0.00	\$0.00	\$125.00	\$10,525.00
ELECTRICAL NON- URBANA TRANSFERRED	# 400.00	# 400.00	фгоо оо	\$500.00	#200.00	#200.00	#250.00	\$405.00	фг.00.00	\$250.00	#0.00	\$405.00	#2.050.00
LICENSE ELECTRICAL LICENSE	\$400.00	\$100.00	\$500.00	\$500.00	\$300.00	\$200.00	\$250.00	\$125.00	\$500.00	\$250.00	\$0.00	\$125.00	\$3,250.00
FEE TOTALS	\$400.00	\$100.00	\$560.00	\$900.00	\$300.00	\$5,635.00	\$4,125.00	\$625.00	\$750.00	\$250.00	\$0.00	\$250.00	\$13,895.00
ELEVATOR PERMITS	\$0.00	\$0.00	\$0.00	\$0.00	\$0.00	\$0.00	\$0.00	\$0.00	\$0.00	\$6,950.00	\$0.00	\$0.00	\$6,950.00
CERTIFIED HOUSING CONTRACT	\$0.00	\$0.00	\$0.00	\$0.00	\$0.00	\$0.00	\$18,695.00	\$0.00	\$0.00	\$0.00	\$0.00	\$0.00	\$18,695.00
YEAR TOTALS FOR THE MONTH-only includes group totals	\$17,836.00	\$25,334.00	\$18,813.62	\$26,716.75	\$30,923.50	\$41,668.00	\$25,710.00	\$18,958.00	\$23,253.00	\$64,988.65	\$32,492.38	\$36,134.00	\$362,827.90
g. sup rotatio	ψ17,300.00	Ψ20,00 1 .00	ψ10,010.0Z	ψ20,1 10.10	\$00,020.00	ψ11,300.00	ψ20,1 10.00				O, Elect, Rental		\$388,472.90

COMMUNITY DEVELOPMENT SERVICES BUILDING SAFETY DIVISION YEAR 2002 TOTALS

PERMITS, LICENSES, EXAMS		
	Number	Fees
Activity	Issued	Collected
Building Permits	307	\$121,922.16
Utility Permits	179	\$5,983.00
Demolition Utility Permits	37	\$3,984.50
Sign Utility Permits	32	\$982.00
Plumbing Permits	589	\$55,160.00
HVAC Permits (Mech)	508	\$65,059.51
Electrical Permits	499	\$48,641.02
Plan Reviews	53	\$56,164.70
Temporary Certificates of Occupancy	33	\$2,775.00
Certified Housing Contract	1	\$17,975.00
Elevator Permits 2002-2003	130	\$4,550.00
Total Inspections for Year	4267	
Miscellaneous	78	
Craig -	31	
Mike	436	
Gordon- Steve -	1241 1264	
Tim	1217	
Electrical Exams	1	\$30.00
Elect License-New	0	\$0.00
Elect License-Renew	82	\$8,100.00
Elect Non-Urbana	33	\$3,300.00
Transferred License		
TOTAL FEES-2002		\$357,896.89
TOTAL PERMITS-2002	2151	
TOTAL TEMPORARY C OF O'S	33	\$2,775.00
TOTAL INSPECTIONS	4267	
TOTAL ELEVATOR PERMITS 2002-03	130	\$4,550.00
TOTAL CERTIFIED HOUSING CONTRACT		\$17,975.00
TOTAL ELECT EXAMS/LICENSES	116	11,430.00
GRAND TOTAL AMOUNT		<mark>394,626.89</mark>

				PERM	ATOT TIN	LS FOR Y	EAR 2002	2					
	JAN	FEB	MARCH	APRIL	MAY	JUNE	JULY	AUGUST	SEPT	ост	NOV	DEC	YEAR TO DATE
BUILDING PERMITS	17	11	16	24	16	19	33	62	32	46	12	19	307
UTILITY PERMITS	2	8	16	28	23	13	18	19	14	14	14	10	179
DEMOLITION UTILITY PERMITS	4	2	1	2	4	7	4	0	4	5	0	4	37
SIGN UTILITY PERMITS	5	2	2	1	4	4	2	3	4	2	0	3	32
PLUMBING PERMITS	45	38	28	42	27	31	60	72	83	72	58	33	589
HVAC PERMITS (MECH)	41	28	23	29	44	36	41	60	47	64	33	62	508
ELECTRICAL PERMITS	37	33	41	42	20	35	37	43	45	66	73	27	499
YEAR PERMIT TOTALS ONLY	151	122	127	168	138	145	195	259	229	269	190	158	2151
PLAN REVIEWS	7	3	3	4	2	1	8	3	3	5	6	8	53
TEMP CERTIFICATES OF OCCUPANCIES	0	0	2	4	1	9	4	2	4	4	3	0	33
ELECTRICAL EXAMS	0	0	0	0	1	0	0	0	0	0	0	0	1
ELECTRICAL LICENSE-NEW	0	0	0	0	0	0	0	0	0	0	0	0	0
ELECTRICAL LICENSE- RENEW	0	0	0	0	0	43	32	5	2	0	0	0	82
ELECT NON-URBANA TRANSFERRED LICENSE	4	1	1	3	5	5	1	3	2	1	3	4	33
ELECTRICAL EXAM & LICENSE TOTALS	4	1	1	3	6	48	33	8	4	1	3	4	116
ELEVATOR PERMITS													130
CERTIFIED HOUSING CONTRACT													1
INSPECTION TOTALS	334	236	251	326	297	329	419	428	384	500	454	307	4265
YEAR TOTALS-ONLY INCLUDES GROUP TOTALS	162	126	133	179	147	203	240	272	240	279	202	170	2353

FEE TOTALS FOR YEAR 2002

							TALS FUR TE	-AIX EUUE	T	T	T	ı	
	JAN	FEB	MARCH	APRIL	MAY	JUNE	JULY	AUGUST	SEPT	ост	NOV	DEC	YEAR TO DATE
BUILDING PERMITS UTILITY	\$4,963.00	\$3,619.00	\$2,878.00	\$14,514.00	\$10,636.00	\$4,934.00	\$17,716.00	\$22,059.80	\$9,575.36	\$17,056.00	\$8,555.00	\$5,416.00	\$121,922.16
PERMITS	\$70.00	\$205.00	\$335.00	\$635.00	\$565.00	\$632.00	\$557.00	\$535.00	\$729.00	\$1,065.00	\$350.00	\$305.00	\$5,983.00
DEMOLITION PERMITS	\$412.00	\$200.00	\$189.00	\$100.00	\$335.00	\$481.00	\$200.00	\$0.00	\$963.00	\$650.50	\$0.00	\$454.00	\$3,984.50
SIGN PERMITS	\$130.00	\$102.00	\$40.00	\$20.00	\$120.00	\$100.00	\$45.00	\$60.00	\$165.00	\$140.00	\$0.00	\$60.00	\$982.00
PLUMBING PERMITS HVAC PERMITS	\$2,980.00	\$3,535.00	\$5,980.00	\$2,475.00	\$1,955.00	\$1,925.00	\$5,100.00	\$4,905.00	\$11,150.00	\$5,695.00	\$6,745.00	\$2,715.00	\$55,160.00
(MECH) ELECTRICAL	\$3,329.00	\$3,171.00	\$3,178.00	\$5,233.00	\$8,852.00	\$1,970.00	\$3,429.00	\$6,887.00	\$16,816.51	\$3,950.00	\$3,410.00	\$4,834.00	\$65,059.51
PERMITS	\$2,425.00	\$2,269.00	\$4,086.00	\$4,993.92	\$1,129.50	\$3,108.00	\$2,155.00	\$2,190.00	\$6,275.00	\$12,119.60	\$4,421.00	\$3,469.00	\$48,641.02
YEAR FEE TOTALS ONLY	\$14,309.00	\$13,101.00	\$16,686.00	\$27,970.92	\$23,592.50	\$13,150.00	\$29,202.00	\$36,636.80	\$45,673.87	\$40,676.10	\$23,481.00	\$17,253.00	\$301,732.19
PLAN REVIEWS	\$5,142.00	\$432.00	\$605.00	\$16,438.50	\$2,538.00	\$130.00	\$3,975.00	\$8,551.80	\$1,412.40	\$8,216.00	\$6,373.00	\$2,351.00	\$56,164.70
TEMP CERTIFICATE OF	4	***	***			4			4	4	4	40.00	
OCCUPANCYS	\$0.00	\$0.00	\$50.00	\$150.00	\$25.00	\$825.00	\$400.00	\$125.00	\$325.00	\$350.00	\$525.00	\$0.00	\$2,775.00
ELECTRICAL EXAMS	\$0.00	\$0.00	\$0.00	\$30.00	\$0.00	\$0.00	\$0.00	\$0.00	\$0.00	\$0.00	\$0.00	\$0.00	\$30.00
ELECTRICAL LICENSE-NEW ELECTRICAL	\$0.00	\$0.00	\$0.00	\$0.00	\$0.00	\$0.00	\$0.00	\$0.00	\$0.00	\$0.00	\$0.00	\$0.00	\$0.00
LICENSE- RENEW ELECT NON- URBANA	\$0.00	\$0.00	\$0.00	\$0.00	\$0.00	\$4,300.00	\$2,900.00	\$500.00	\$400.00	\$0.00	\$0.00	\$0.00	\$8,100.00
TRANSFERRED LICENSE	\$400.00	\$100.00	\$100.00	\$300.00	\$500.00	\$500.00	\$100.00	\$300.00	\$200.00	\$100.00	\$300.00	\$400.00	\$3,300.00
ELECTRICAL EXAM & LICENSE FEE	¢400.00	¢400.00	\$4.00.00	#220.00	\$500.00	\$4 000 00	¢2 000 00	# 000.00	# 000.00	\$400.00	* 200.00	\$400.00	¢44 420 00
TOTALS	\$400.00	\$100.00	\$100.00	\$330.00	\$500.00	\$4,800.00	\$3,000.00	\$800.00	\$600.00	\$100.00	\$300.00	\$400.00	\$11,430.00
ELEVATOR PERMITS													\$4,550.00
CERTIFIED HOUSING CONTRACT													\$17,975.00
YEAR TOTALS- Only includes	¢40.954.00	¢42.622.60	¢47.444.00	¢44.000.40	¢26.655.50	¢49,005,00	¢26 E77 00	¢46 442 60	¢49.044.07	¢40.242.40	¢20.670.60	¢20.004.00	\$394,626.89
group totals	\$19,851.00	φ13,033.00	\$17,441.00	Φ44,009.4 2	φ∠0,000.00	φ10,903.00	φ30,377.00	\$46,113.60	Ψ40,U11.2 /	⊅49,34∠.10	Ψ30,079.00	⊅∠∪,∪∪4.00	₱ 394,0∠0.89

COMMUNITY DEVELOPMENT SERVICES BUILDING SAFETY DIVISION YEAR 2001 TOTALS

PERMITS, LICENSES, EXAMS		
	Number	Fees
Activity	Issued	Collected
Building Permits	202	\$69,709.50
Plan Reviews	45	\$36,461.50
Utility Permits	170	\$5,647.00
Demolition Utility Permits	25	\$2,429.00
Sign Utility Permits	28	\$1,160.00
Plumbing Permits	373	\$33,182.00
Temporary Signs	11	\$120.00
HVAC Permits (Mech)	409	\$69,154.01
Electrical Permits	370	\$42,445.75
Temporary Certificates of Occupancy	22	\$725.00
Certified Housing Contract	1	\$16,620.00
Elevator Permits 2001-2002	132	\$4,620.00
Total Inspections for Year	2980	
Miscellaneous	60	
Craig	148	
Mike	242	
Gordon	941	
Steve	753	
Tim	836	
Electrical Exams	6	\$180.00
Elect License-New	5	\$400.00
Elect License-Renew	85	\$8,200.00
Elect Non-Urbana	25	\$2,500.00
Transferred License		4 2,000.00
TOTAL FEES-2001		\$260,308.76
TOTAL PERMITS-2001	1633	
TOTAL TEMPORARY C OF O'S	22	\$725.00
TOTAL INSPECTIONS	2980	
TOTAL ELEVATOR PERMITS 2001-02	132	\$4,620.00
TOTAL CERTIFIED HOUSING CONTRACT		\$16,620.00
TOTAL ELECT EXAMS/LICENSES	121	\$11,280.00
GRAND TOTAL AMOUNT		\$293,553.76

	JAN	FEB	MARCH	APRIL	MAY	JUNE	JULY	AUG	SEPT	ост	NOV	DEC	YEAR TO DATE
BUILDING PERMITS	8	4	17	15	20	17	13	18	18	21	16	35	202
UTILITY PERMITS	3	3	10	23	15	20	15	20	15	21	18	7	170
DEMOLITION UTILITY PERMITS	3	4	2	3	0	2	0	1	4	0	2	4	25
SIGN UTILITY PERMITS	5	2	1	1	1	2	3	1	3	2	5	2	28
TEMPORARY SIGN PERMITS	1	0	1	2	1	2	3	0	0	0	1	0	11
PLUMBING PERMITS	15	18	20	50	33	21	26	40	27	42	30	51	373
HVAC PERMITS (MECH)	17	21	25	34	32	32	33	37	34	62	33	49	409
ELECTRICAL PERMITS	18	31	24	31	32	50	20	43	22	40	23	36	370
YEAR PERMIT TOTALS ONLY	70	83	100	159	134	146	113	160	123	188	128	184	1588
PLAN REVIEWS	4	0	4	4	6	3	2	5	5	7	2	3	45
TEMP CERTIFICATES OF OCCUPANCIES	3	1	2	1	0	1	3	2	2	0	4	3	22
ELECTRICAL EXAMS	2	1	2	1	0	0	0	0	0	0	0	0	6
ELECTRICAL LICENSE- NEW	0	0	1	1	0	0	0	0	0	0	0	3	5
ELECTRICAL LICENSE- RENEW	0	0	0	0	0	40	36	9	0	0	0	0	85
ELECT NON-URBANA TRANSFERRED LICENSE	2	0	0	2	8	2	0	4	0	1	1	5	25
ELECTRICAL EXAM & LICENSE TOTALS	4	1	3	4	8	42	36	13	0	1	1	8	121
INSPECTION TOTALS	220	197	227	212	245	249	282	257	254	302	306	226	2977
ELEVATOR PERMITS													132
CERTIFIED HOUSING CONTRACT													1
YEAR TOTALS-ONLY INCLUDES GROUP TOTALS	81	85	109	168	148	192	154	180	130	196	135	198	1776

	FEE TOTALS FOR YEAR 2001												
	JAN	FEB	MARCH	APRIL	MAY	JUNE	JULY	AUG	SEPT	ост	NOV	DEC	YEAR TO DATE
BUILDING PERMITS	\$3,048.00	\$510.00	\$4,833.00	\$14,456.00	\$3,707.00	\$7,479.00	\$3,729.00	\$2,957.50	\$8,213.00	\$7,777.00	\$4,674.00	\$8,326.00	\$69,709.50
UTILITY PERMITS	\$205.00	\$245.00	\$575.00	\$810.00	\$318.00	\$538.00	\$598.00	\$551.00	\$438.00	\$659.00	\$510.00	\$200.00	\$5,647.00
DEMOLITION UTILITY PERMITS	\$333.00	\$335.00	\$135.00	\$235.00	\$0.00	\$200.00	\$0.00	\$100.00	\$400.00	\$0.00	\$251.00	\$440.00	\$2,429.00
SIGN UTILITY PERMITS	\$100.00	\$60.00	\$60.00	\$20.00	\$80.00	\$220.00	\$60.00	\$20.00	\$80.00	\$100.00	\$260.00	\$100.00	\$1,160.00
TEMPORARY SIGN PERMITS	\$15.00	\$0.00	\$15.00	\$15.00	\$15.00	\$15.00	\$30.00	\$0.00	\$0.00	\$0.00	\$15.00	\$0.00	\$120.00
PLUMBING PERMITS	\$1,050.00	\$1,650.00	\$1,750.00	\$8,170.00	\$2,265.00	\$2,620.00	\$1,495.00	\$3,190.00	\$1,335.00	\$3,032.00	\$2,675.00	\$3,950.00	\$33,182.00
HVAC PERMITS (MECH)	\$962.00	\$9,408.26	\$2,044.30	\$20,731.00	\$2,855.00	\$1,896.00	\$11,701.00	\$2,717.50	\$1,686.00	\$5,680.00	\$5,666.95	\$3,806.00	\$69,154.01
ELECTRICAL PERMITS	\$2,193.75	\$3,155.00	\$6,768.00	\$8,145.00	\$1,481.00	\$4,665.00	\$1,664.00	\$3,818.00	\$2,110.00	\$2,154.50	\$1,297.50	\$4,994.00	\$42,445.75
YEAR FEE TOTALS ONLY	\$7,906.75	\$15,363.26	\$16,180.30	\$52,582.00	\$10,721.00	\$17,633.00	\$19,277.00	\$13,354.00	\$14,262.00	\$19,402.50	\$15,349.45	\$21,816.00	\$223,847.26
PLAN REVIEWS	\$1,169.00	\$0.00	\$2,753.00	\$10,896.00	\$2,413.00	\$4,385.00	\$2,881.00	\$1,576.50	\$2,264.00	\$6,921.00	\$578.00	\$625.00	\$36,461.50
TEMPORARY CERTIFICATE OF OCCUPANCYS	\$75.00	\$25.00	\$50.00	\$25.00	\$0.00	\$25.00	\$150.00	\$50.00	\$50.00	\$0.00	\$125.00	\$150.00	\$725.0 0
OCCOI ANCIS	ψ1 J.00	Ψ25.00	ψ50.00	φ23.00	ψ0.00	Ψ23.00	\$150.00	ψ50.00	φ30.00	Ψ0.00	\$125.00	\$150.00	φ123.00
ELECTRICAL EXAMS	\$60.00	\$30.00	\$60.00	\$30.00	\$0.00	\$0.00	\$0.00	\$0.00	\$0.00	\$0.00	\$0.00	\$0.00	\$180.00
ELECTRICAL LICENSE-NEW	\$0.00	\$0.00	\$0.00	\$100.00	\$0.00	\$0.00	\$100.00	\$0.00	\$0.00	\$0.00	\$0.00	\$200.00	\$400.00
ELECTRICAL LICENSE-RENEW	\$0.00	\$0.00	\$0.00	\$0.00	\$0.00	\$4,000.00	\$4,200.00	\$0.00	\$0.00	\$0.00	\$0.00	\$0.00	\$8,200.00
ELECT NON- URBANA TRANSFERRED LICENSE	\$200.00	\$0.00	\$0.00	\$200.00	\$800.00	\$200.00	\$0.00	\$400.00	\$0.00	\$100.00	\$100.00	\$500.00	\$2,500.00
ELECTRICAL EXAM & LICENSE FEE TOTALS	\$260.00	\$30.00	\$60.00	\$330.00	\$800.00	\$4,200.00	\$4,300.00	\$400.00	\$0.00	\$100.00	\$100.00	\$700.00	\$11,280.00
ELEVATOR PERMITS													\$4,620.00
CERTIFIED HOUSING CONTRACT													\$16,620.00
YEAR TOTALS- ONLY INCLUDES GROUP TOTALS	\$9,410.75	\$15,418.26	\$19,043.30	\$63,833.00	\$13,934.00	\$26,243.00	\$26,608.00	\$15,380.50	\$16,576.00	\$26,423.50	\$16,152.45	\$23,291.00	\$293,553.76

CITY OF URBANA HOUSING PERMITS

YEAR	# OF BUILDINGS ADDED	# OF UNITS ADDED	USE	# OF UNITS DEMOLISHED	SFR-x CNTY FEES OUT OF CITY
2005	104 7 2	104 276 4	SFR MFR DUP	21 13 2	SFR-x 11
2004	155 6 3	155 84 6	SFR MFR DUP	18 0 1	SFR-x 17
2003	156 5 3	156 164 6	SFR MFR (BUS/MFR DUP	9 9 2	SFR-x 3
2002	176 4 1	176 62 2	SFR MFR DUP	20 9 0	
2001	83 2 1	83 57 2	SFR MFR DUP	19 9 0	
2000	47 6 1	47 194 2	SFR MFR DUP	9 2 0	
1999	39 4 0	39 79 0	SFR MFR DUP	21 27 2	
1998	35 2 1	35 36 2	SFR MFR DUP	11 12 0	
1997	25 44 1	25 689 2	SFR MFR DUP	20 7 4	
1996	18 6 4	18 61 8	SFR MFR DUP	26 19 0	
1995	17 4 2	17 80 4	SFR MFR DUP	20 24 0	
1994	29 15 23 1	29 4 MFR 2	SFR DUP	27 26 4	
1993	26 8 1	26 180 2	SFR MFR DUP	21 4 0	
1992	32 1 0	32 10 0	SFR MFR DUP	12 7 0	

CITY OF URBANA HOUSING PERMITS

YEAR	# OF BUILDINGS ADDED	# OF UNITS ADDED	USE	# OF UNITS DEMOLISHED	SFR-x CNTY FEES OUT OF CITY
1991	22 3 0	22 23 0	SFR MFR DUP	14 4 4	
1990	15 1 1	15 7 MF 2	SFR R DUP	20 23 12	
1989	14 6 2	14 96 4	SFR MFR DUP	24 20 22	
1988	24 15 8	24 217 16	SFR MFR DUP	15 43 12	

SFR = Single-Family Residence SFR-x=Out-of-City Single-Family Residence MFR = Multi-Family Residence DUP = Duplex Residence

BUILDING SAFETY DIVISION Housing Activity Summary JANUARY - DECEMBER 2005

Occupancy Compla Home Occupations Rehabilitation Inspe Rental Rehabilitatio			7 - 9 -				
Rehabilitation Follow Consultations/Meeti Personal Service Fire Alarm Tests	• •		135 52				
Fire Assessment Damage Certified Housing Inspections (# residents) Follow-up Certified Housing Inspections Carle Initial Inspections							
Follow-up Carle Inspections Miscellaneous Inspections (requests, etc.) Mobile Home Inspections Mobile Home Inspections for C/O Follow-up Mobile Inspections for C/O							
Annual/Follow-up Inspections of Mobile Home Parks New Construction Inspections Shelter Plus Inspections Shelter Plus Reinspections							
BSD Reinspections of Fire Department Inspection Results Check Security of Vacant Structures							
Initial Systematic Instruction Follow-up Systemat Follow-up Complain Complaints	spections/(# units) ic Inspections		34 580 145 151 39				
	Notices Referred To Lega	ll Division					
07/06/05 07/06/05 10/07/05	605 West Green 807 North Romine 903 East Colorado, #68	Code Violations Demolition Code Violations					
	Cases Referred To Legal	Division					
Active Cases Worki Cases Dismissed Amount of Fines Community Service			3 - - -				
Fire Department Englished Housing (#Complaints/Miscella Systematic Notices	neous Inspections	pections	9 1365 39 554				